American Thoracic Society Documents

An Official American Thoracic Society Systematic Review: The Association between Health Insurance Status and Access, Care Delivery, and Outcomes for Patients Who Are Critically III

Robert A. Fowler, Lori-Anne Noyahr, J. Daryl Thornton, Ruxandra Pinto, Jeremy M. Kahn, Neill K. J. Adhikari, Peter M. Dodek, Nadia A. Khan, Tom Kalb, Andrea Hill, James M. O'Brien, David Evans, and J. Randall Curtis, on behalf of the American Thoracic Society Disparities in Healthcare Group

This official systematic review of the American Thoracic Society was approved by the ATS Board of Directors, October 2009

Rationale: One in three Americans under 65 years of age does not have health insurance during some portion of each year. Patients who are critically ill and lack health insurance may be at particularly high risk of morbidity and mortality due to the high cost of intensive care.

Objectives: To systematically review the medical and nonmedical literature to determine whether differences in critical care access, delivery, and outcomes are associated with health insurance status. *Methods*: Nine electronic databases (inception to 11 April 2008) were independently screened and abstracted in duplicate.

Measurements and Main Results: From 5,508 citations, 29 observational studies met eligibility criteria. Among the general U.S. population, patients who were uninsured were less likely to receive critical care services than those with insurance (odds ratio [OR], 0.56; 95% confidence interval [CI], 0.55–0.56). Once admitted to the intensive care unit, patients who were uninsured had 8.5% (95% CI, 6.0–11.1) fewer procedures, were more likely to experience hospital discharge delays (OR 4.51; 95% CI, 1.46–13.93), and were more likely to have life support withdrawn (OR 2.80; 95% CI, 1.12–7.02). Lack of insurance may confer an independent risk of death for patients who are critically ill (OR 1.16; 95% CI, 1.01–1.33). Patients in managed care systems had 14.3% (95% CI, 1.01–1.33). Petients in intensive care, but were also less likely to receive "potentially ineffective" care. Differences in unmeasured confounding factors may contribute to these findings.

Conclusions: Patients in the United States who are critically ill and do not have health insurance receive fewer critical care services and may experience worse clinical outcomes. Improving preexisting health care coverage, as opposed to solely delivering more critical care services, may be one mechanism to reduce such disparities.

Keywords: insurance; disparities; payer; critical care; intensive care; access; outcome; Medicare; managed care; Medicaid

CONTENTS

Methods

Eligibility Criteria Search Strategy Selection Criteria Data Synthesis Statistical Analysis

This article has an online supplement, which is accessible from this issue's table of contents at www.atsjournals.org

Am J Respir Crit Care Med Vol 181. pp 1003–1011, 2010 DOI: 10.1164/rccm.200902-0281ST Internet address: www.atsjournals.org

Results

Study Search and Selection

The Association between Insurance and Care for Patients Who Are Critically Ill

The Association between Managed Care Systems and Care for Patients Who Are Critically Ill

Prospective Payment System versus Fee-for-Service Hospital Remibursement

The Association between National Health Insurance and Care for Patients Who Are Critically Ill

Discussion

One in three Americans under 65 years of age does not have health insurance during some portion of each year (1). Lack of insurance has previously been linked to decreased access to primary and ambulatory care (2–5). For patients diagnosed with certain chronic illnesses or suffering from unintentional injury, the uninsured are also more likely to suffer worse outcomes than their insured counterparts (6). The impact of health insurance status on access to and delivery of critical care is not well established, but any impact would be of particular concern because critical illness requires immediate life-supporting treatment, denial of which may lead to avoidable injury and death. Although U.S. legislation prohibits hospitals from refusing care to emergently ill individuals who do not have adequate insurance coverage, evidence suggests that this practice may still occur (7, 8).

Disparities may not be limited to the uninsured but may also exist among the insured, depending on details of the coverage. In 2006, 159 million Americans were enrolled in managed care programs whose cost-management and resource-utilization policies differ from traditional indemnity insurance. These policy differences may also influence access to and delivery of care. Differences in reimbursement methods for insurance coverage, as well as different healthcare systems, may also influence access to care and care delivery for critically ill patients. We conducted a systematic review of the medical and nonmedical literature to determine whether there is an association between various types or lack of health insurance and access to, delivery of, and outcomes of critical care.

METHODS

Eligibility Criteria

Our goal was to identify all studies from the medical and nonmedical literature that described access to care, care delivery, or outcomes for critically ill adults, and that compared two or more methods of payment or insurance states for these patients. Very few randomized controlled trials of payer status have been done (9); most studies were observational in design. Hence, we followed recommendations of the Meta-analysis of Observational Studies in Epidemiology (MOOSE) group for conducting systematic reviews of observational studies (10). Case series and narrative reviews were not included due to their potential for bias.

Search Strategy

Search strategies were developed for nine electronic databases: Medline (1950 to 11 April 2008), EMBASE (1980 to 11 April 2008), CINAHL (1982 to 11 April 2008), Ovid Healthstar (1966 to first week of February 2008), ABI/Inform (1918 to 11 April 2008), Dissertation Abstracts Online (1861 to 11 April 2008), Wilson Business Abstracts (1982 to 11 April 2008), NTIS (National Technical Information Service) (1964 to 11 April 2008) and the National Library of Medicine Meeting Abstracts (1950 to 11 April 2008). Database-specific search terms, including both medical subject-heading terms and keywords, were developed with the assistance of a medical librarian experienced in developing sensitive search strategies and using the indexed terms from known relevant articles and articles recovered from pilot searches. We reviewed the references of candidate articles retrieved in our primary searches and performed ancillary searches using the PubMed "see related articles" feature and the SciSearch Citation Index (see Appendix A in the online supplement).

Selection Criteria

A total of 5508 citations were reviewed. Studies were included if they described a population of prehospitalized or in-hospital critically ill adult patients (defined as [A] patients admitted to a medical-surgical intensive care unit or [B] patients receiving ventilator support, or inotropic or vasopressor medication, or experiencing acute respiratory distress syndrome or respiratory failure, shock or severe sepsis, or patients who were critically ill or experiencing trauma with a high injury severity score and located in other areas of a hospital; and [C] at least 50% of patients of the cohort must have been considered critically ill, or data from the critically ill patients could be abstracted from the primary paper [see Appendix B in the online supplement]). Using pilot-tested and refined abstraction instruments, two reviewers independently screened abstracts and identified 255 studies for full review. From these studies, 190 papers were further excluded on the basis of the inclusion and exclusion criteria. The remaining 65 articles were independently screened in duplicate by five teams of two reviewers using previously piloted eligibility forms. Disputes were resolved by discussion between reviewers until a consensus was reached. Twenty-nine articles were ultimately selected for inclusion in this study (Figure

As there is no standardized quality scoring system for observational studies, reviewers assigned scores for each component of quality: adequacy of case mix or matching among groups and adjustment for confounders; evidence of sufficient power to detect differences; ascertainment of exposure and outcome; attempts at blinding; satisfactory duration of followup; and generalizability of the patient population (Table 1; see also Appendix C in the online supplement). Abstracted data included: patient population; dates of data collection; number of patients; insurance states; point estimates of association and measurements of statistical significance; number of patients experiencing outcomes broken down by insurance status; and potential confounders for which adjustments were made in the

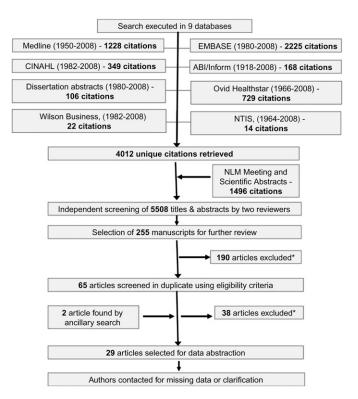


Figure 1. Study selection. *Reasons for exclusion: no comparator groups (n=18); patients not critically ill (n=11); study design not eligible (n=3); outcomes of interest not reported (n=4); duplicate data from other included study (n=2); not adult patients (n=1).

analysis. We contacted the corresponding study author when we required additional data or clarification of published data.

Data Synthesis

Studies were stratified and examined by health insurance status comparisons, either insurance versus no insurance or, within the insured group, managed care versus nonmanaged care. When comparing groups with insurance versus no insurance, we attempted to collapse results within each study from patients who had private/commercial insurance, private/commercial managed-care insurance, and other government insurance into a single insured category. The uninsured category was composed of patients who did not have insurance or were classified as self-pay or charity. In those studies for which we could not obtain enough information to collapse different insurance types, we only compared private/commercial insurance to no insurance. We explored how various degrees of insurance coverage may affect clinical outcomes in sensitivity analyses, comparing patients without insurance to those with private/commercial insurance, and separately, those with no insurance, charity, selfpay, or Medicaid to those with private/commercial insurance (see Appendix D of the online supplement). Patients with Medicare were excluded from the insured category because nearly all U.S. citizens age 65 years or over are Medicareeligible, precluding comparisons not confounded by age and comorbidities; therefore, this group of patients was considered only in the comparisons of managed Medicare to nonmanaged Medicare. Managed care included patients enrolled in a private health maintenance organization (HMO), a preferred provider organization (PPO), or a Medicare managed care plan. In the category of nonmanaged care, we included patients who had traditional private insurance and traditional Medicare, where appropriate.

TABLE 1. RECEIPT OF THERAPEUTIC INTERVENTIONS FOR THE UNINSURED VERSUS INSURED CRITICALLY ILL PATIENTS

Outcome Measurement	OR (95% CI)	P Value	Adjustment for Potential Confounding	Reference
Use of ambulance to access	0.47 (0.23-0.98)	0.041	None	21
emergency and critical care services	0.85 (0.53, 1.36)	0.490	None	28
Withdrawal of mechanical ventilation	1.12 (0.81–1.56)*	0.484	None	30
Withdrawal of life support	2.80 (1.12-7.02)*	0.025	None	33
Discharge delay	4.51 (1.46–13.93)*	0.005	None	25
Physical therapy	0.66 (0.40–1.08)	0.097	Age, sex, race, ICU admission, orthopedic diagnosis, discharge disposition	24
Occupational therapy	0.55 (0.28-1.07)	0.079		24
Speech therapy	0.94 (0.51-1.73)	0.842		24
Receipt of pulmonary artery catheterization	0.75 (0.62, 0.91)*	0.004	Adjustment for patient, diagnostic and ICU organizational characteristics	37
Outcome Measurement	Difference (95% CI)	P Value	Adjustment for Potential Confounding	
Admission-to-tracheostomy timing (days)	0.48 (-2.95, 1.98)	0.70	Age, sex, race, diagnoses, insurance state, discharge disposition	11
Number of procedures received (% difference)	8.5% (6.0–11.1)	<0.001	Age, sex, race, zip code, hospital teaching status, hospital ownership status, annual hospital discharges, principal diagnosis	39
Bedside nursing time (difference of means)	−6.1 min	0.17	None	41

^{*} Calculated from original data presented in publication.

Statistical Analysis

The outcomes for the insured versus uninsured groups were admission rate to the intensive care unit (ICU) and hospital mortality. The outcomes for managed versus nonmanaged care were length of stay in the ICU and hospital and hospital mortality. The outcomes for these comparisons differ due to reporting differences in the primary studies. We present both unadjusted and adjusted odds ratios for binary outcomes (e.g., mortality or admission to ICU) whenever possible. Variables included in adjusted analyses are listed in Appendix E of the online supplement. For length of stay data, information on the measure of variation corresponding to the reported measure of central tendency for the raw numbers was not available for many of the studies, even after contacting authors. Therefore, we summarized the results based on the adjusted mean differences for ICU and hospital length of stay obtained from the available studies.

In comparisons of patients who were insured versus uninsured, we combined the adjusted odds ratios (ORs) for each of the binary outcomes (mortality and ICU admission). Within each study, a summary logarithm of the OR for uninsured versus insured was obtained by calculating a weighted average of log-ORs for uninsured versus each type of insurance. Individual log-ORs were weighted by the inverse of their variance; the standard error of the summary log-ORs was calculated assuming a correlation of 0.5 between each pair of individual log-ORs. To test the robustness of this assumption, we did sensitivity analyses with correlations of 0, 0.3, and 0.7 and found that our results did not change appreciably.

For the length of stay outcome, the regression coefficients were reported when the outcome was either on the original or log-transformed scale. For the log-transformed length of stay we interpreted the regression coefficients as relative differences in length of stay and derived the mean differences and their corresponding standard errors. For one study the author provided us with original data and we used the same models developed in their study to obtain estimates for the specific variables analyzed in this review (11). For a second study that examined mortality, we adjusted the reported OR for age, by

TABLE 2. RECEIPT OF THERAPEUTIC INTERVENTIONS FOR CRITICALLY ILL PATIENTS IN MANAGED VERSUS NONMANAGED CARE SYSTEMS

Outcome Measurement	OR (95% CI)	P Value	Adjustment for Potential Confounding	Reference
Receipt of pulmonary artery catheterization	0.53 (0.40–0.70)*	<0.001	None	37
/ithdrawal of mechanical 1.31 (0.92, 1.86) 0.140 None ventilation		None	30	
Potentially ineffective care	0.75 (0.65–0.87)	<0.001	Number of residents, number of beds, injury severity score	
Outcome Measurement	Difference (95% CI)	P Value	Adjustment for Potential Confounding	
Admission-to-tracheostomy timing (days)	-0.76 (-2.92 to 1.39)	0.48	Age, sex, race, diagnoses, insurance 11 state, discharge disposition	
umber of Procedures 14.3% (11.5–17.2) <0.001 Age, sex, race, zip code, hospital teaching received (% difference) status, hospital ownership status, annual hospital discharges, principal diagnosis		39		

 $\textit{Definition of abbreviations:} \ \mathsf{CI} = \mathsf{confidence\ interval;} \ \mathsf{OR} = \mathsf{odds\ ratio}.$

CI = confidence interval; ICU = intensive care unit; OR = odds ratio.

^{*} Calculated from original data.

combining the log-ORs for different age groups weighted by the inverse of their variance (12). For a third study that compared hospital mortality for managed care to nonmanaged care, we based our estimate of the log-OR on adjusted proportions derived from the survival curves for the two groups (13).

We used Cochran's Q statistic test to assess possible heterogeneity between the individual studies (14), as well as the I^2 measure, which describes the percentage of variation across studies due to heterogeneity rather than chance (15, 16). Metanalyses of ORs and regression coefficients were performed using an inverse variance weighting method with randomeffects modeling that incorporates both between-study and within-study variation and generally provides a more conservative estimate of the treatment effect by taking into account statistical heterogeneity (RevMan 4.2.8; Cochrane Collaboration, Oxford, UK) (17). Delivery and receipt of care outcomes (Tables 1 and 2) were too heterogeneous to be combined using meta-analytic techniques. Therefore, we described these results qualitatively.

RESULTS

Study Search and Selection

We identified 28 published (12, 13, 18–43) and one unpublished (11) observational studies. Eighteen were cohort studies that examined the differences between the uninsured and insured (11, 12, 18–22, 24, 25, 28, 30, 31, 33, 37, 38, 41–43). Eight studies compared managed care programs to traditional insurance (11, 13, 23, 26, 30, 32, 36, 39). Four were before-and-after studies examining trends after the U.S. Medicare program's 1984 switch to a prospective payment system for hospital reimbursement (27, 29, 35, 40). One study reported the differences before and after the implementation of national health insurance (34). All

but two studies focused entirely upon health care systems in the United States (28, 34) and our results focus upon data from the U.S. perspective.

The Association between Insurance and Care for Patients Who Are Critically III

Access to critical care services. Among the general population, the uninsured were much less likely than those who had insurance to receive critical care services (OR, 0.56; 95% confidence interval [CI], 0.55-0.56) (12). This association was consistent across age, sex, ethnicity, and reason for admission. However, once hospitalized, the uninsured may have been more likely than those with insurance to be admitted to an ICU (unadjusted OR, 1.61; 95% CI, 1.14-2.27; adjusted OR, 1.24; 95% CI, 0.94–1.65), but this increase was not statistically significant (Figure 2). Among patients who were critically ill and traumatically injured, the uninsured were also less likely than those with insurance to be admitted to a hospital (adjusted OR 0.63; 95% CI, 0.62-0.65) (42). Although there were no significant differences in the time it took patients to arrive at the emergency department (38), in one study, patients who were uninsured and critically ill were less likely to use an ambulance to get to the hospital than those who had insurance (OR, 0.47; 95% CI, 0.23-0.98) (21). In a second study that was better able to adjust for potential confounding by demographics and severity of illness at presentation, differences were not significant (OR, 0.85 95% CI, 0.53-1.36) (Table 1) (28).

Care delivery in ICU. Compared with patients who had insurance, those who were uninsured and critically ill were more likely to have life support withdrawn (OR, 2.80; 95% CI, 1.12–7.02) (33), less likely to have an invasive procedure (relative risk 0.92; 95% CI, 0.89–0.94) (39), or pulmonary artery catheterization (OR, 0.75; 95% CI, 0.62–0.91) (37) and more likely to experience discharge delays when medically ready to

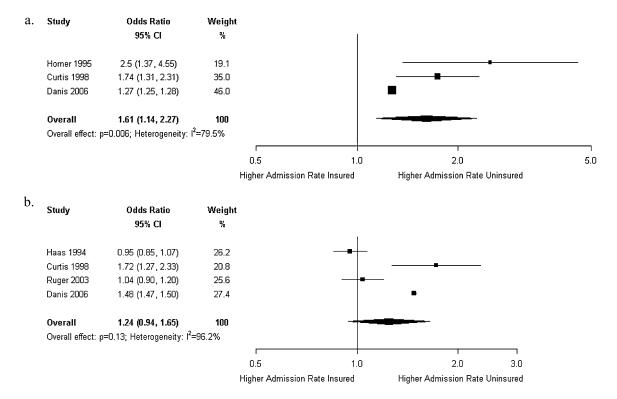


Figure 2. Admission rate to intensive care unit (ICU) for uninsured versus insured patients presenting to hospital. (a) Unadjusted rates of admission to ICU. (b) Adjusted rates of admission to ICU.

leave the hospital (OR, 4.51; 95% CI, 1.46-13.93) (25). Although not statistically significant, patients who were uninsured tended to have mechanical ventilation withdrawn more frequently (OR, 1.12; 95% CI, 0.81-1.56) (30), and received less physical therapy (OR, 0.66; 95% CI, 0.40-1.08) and occupational therapy (OR, 0.55; 95% CI, 0.28-1.07) than insured patients (24).

Clinical outcomes. Five studies reported hospital mortality in relation to insurance status (12, 18, 20, 31, 39, 43), but one of these did not adjust for potential confounders (18). Among studies that adjusted for potential confounding variables, patients who were critically ill and without health insurance had a higher hospital mortality (OR, 1.16; 95% CI 1.01–1.33) (12, 18, 31, 39, 43) (Figure 3). In sensitivity analyses, we found that patients without insurance had a higher independent risk of death when compared with those with private/commercial insurance (OR, 1.25; 95% CI, 1.02-1.53) (Figure 1, Appendix D) and that patients with insurance only through Medicaid had an attenuated risk that was no longer significantly different (OR, 1.18; 95% CI 0.87-1.60) from those with other forms of insurance (Figure 2, Appendix D).

The Association between Managed Care Systems and Care for Patients Who Are Critically III

Access to and delivery of critical care. No study addressed access to critical care services under a managed care system. However, patients who were critically ill in a managed care (compared with nonmanaged care) system received 14.3% (95% CI, 11.5-17.2) fewer procedures (39), including pulmonary artery catheterization (OR, 0.53; 95% CI, 0.40-0.70) (37). There was no statistically significant difference in withdrawal of mechanical ventilation (30). Patients in managed care were less likely to receive "potentially ineffective care," defined as the highest quartile of costs divided by mortality at 100 days (OR, 0.75; 95% CI, 0.65–0.87) (26) (Table 2).

Clinical outcomes for patients who are critically ill. Five analyses found similar ICU (11, 23, 32, 36) and hospital (11, 36, 39) lengths of stay for patients in managed care and nonmanaged care systems, after adjustment for potential confounding factors (Figure 4). Four studies (13, 23, 36, 39) found that managed care was associated with lower unadjusted hospital mortality (OR, 0.64; 95% CI, 0.48-0.85) (Figure 5a), but this difference was of borderline statistical significance (OR 0.80; 95% CI, 0.64-1.00) (Figure 5b) in the studies that reported mortality adjusted for potential confounders (13, 23, 26, 39).

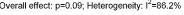
Prospective Payment System versus Fee-for-Service **Hospital Reimbursement**

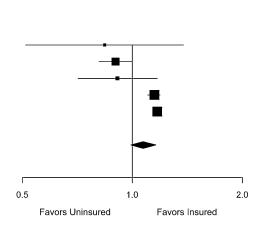
After the implementation of the prospective payment system in U.S. Medicare in 1983, there was no evidence of a change in the proportion of patients admitted to ICU in two studies (27, 40), and no significant change in the ratio of observed to predicted hospital mortality in another study (ratio 1.05; P > 0.05) (35).

The Association between National Health Insurance and Care for Patients Who Are Critically III

Only one study, conducted in Taiwan, examined ICU use before and after the introduction of national health insurance. This study found similar overall use of ICU resources and no difference in the number of interhospital transfers of patients receiving ICU care between the two periods (34).

a.	Study	Odds Ratio	Weight		
		95% CI	%		
	Curtis 1998	0.84 (0.51, 1.38)	2.4		
	Schnitzler 1998	0.90 (0.81, 1.00)	21.5		
	Durairaj 2003	0.91 (0.71, 1.17)	7.6		
	Danis 2006	1.15 (1.10, 1.19)	33.3		
	O'Brien 2008	1.17 (1.15, 1.19)	35.2		
	Overall	1.07 (0.99, 1.16)	100		
	Overall effect: p=0.09; Heterogeneity: I ² =86.2%				





b. Study	Odds Ratio			
	95% CI	%		
Schnitzler 1998	0.93 (0.84, 1.03)	25.8		
Durairaj 2003	1.11 (0.87, 1.42)	15.1		
Danis 2006	1.22 (1.18, 1.27)	29.7		
O'Brien 2008	1.37 (1.31, 1.43)	29.4		
Overall	1.16 (1.01, 1.33)	100		
Overall effect: p=0	Overall effect: p=0.03; Heterogeneity: I ² =94.1%			

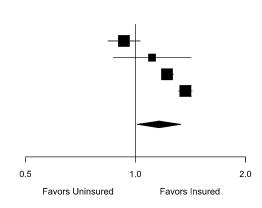


Figure 3. Hospital mortality rates for uninsured versus insured critically ill patients. (a) Unadjusted mortality rates. (b) Adjusted mortality rates.

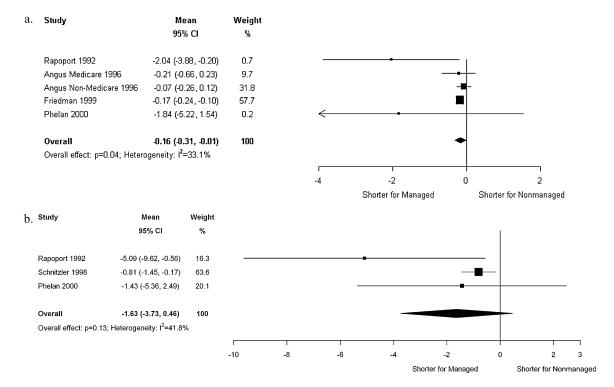


Figure 4. Intensive care unit (ICU) length of stay for patients who are critically ill with managed versus nonmanaged care. (a) Adjusted ICU length of stay (days). (b) Adjusted hospital length of stay (days).

DISCUSSION

Schnitzler 1998

Dewar 2000

We reviewed medical and nonmedical literature from a wide range of databases to determine whether health insurance or payer status is associated with access to care, care delivery, and outcomes of critical illness. We found that among the general

population, the uninsured appear less likely to receive critical care services, but may be more likely to be admitted to an ICU after hospitalization. Once admitted to the ICU, patients who are uninsured are less likely to receive certain life-supporting procedures, more likely to have life support withdrawn, and possibly more likely to die. We found that patients who receive

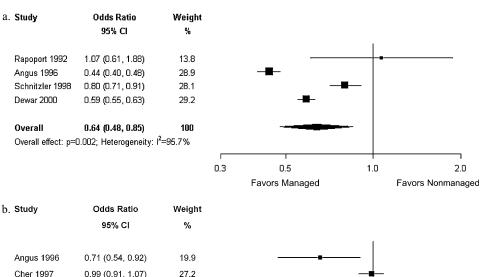


Figure 5. Hospital mortality rates for patients who are critically ill with managed versus nonmanaged care. (a) Unadjusted mortality rates. (b) Adjusted mortality rates.

0.99 (0.91, 1.07) 27.2 0.84 (0.73, 0.96) 25.5 0.68 (0.63, 0.73) 27.4 0.80 (0.64, 1.00) Overall effect: p=0.05; Heterogeneity: I²=93.5% 0.5 2.0 **Favors Managed** Favors Nonmanaged

managed care are less likely to receive specific procedures, but also less likely to receive "potentially ineffective" care. Our results suggest that insurance status influences care received by patients who are critically ill, a population at particular risk because of the high cost of treatment and potentially immediate impact of suboptimal care on morbidity and mortality.

Our review is the first systematic search for evidence of insurance-related disparities in care for patients who are critically ill. Our findings are comparable to patients who are uninsured and who have acute coronary syndromes and who are more likely to present late to the emergency room, which is associated with the need for more resource-intensive care and worse outcomes (44). Similarly, patients who are uninsured and have breast or colorectal cancer are less likely to receive treatment at early stages of disease (45-47). Our finding that the uninsured are less likely to receive critical care overall could relate to patient or provider decisions not to undergo or offer certain scheduled therapies or procedures that may require ICU care. The finding that the uninsured were more likely to be admitted to the ICU after arriving at a hospital, could occur if the uninsured delayed going to a hospital until experiencing a more advanced stage of illness. That the uninsured were perhaps less likely to use an ambulance to get to the hospital provides some support for this concept. Unfortunately, differences among studies do not allow us to confirm such hypotheses. Although not the focus of this review, other literature has described inappropriate interhospital transfers based on the insurance status of patients who are acutely (48). Although U.S. hospitals are legally obligated to care for all patients who are emergently ill, they are not obligated to be the continuing provider for medically stabilized uninsured patients. We found that patients who are critically ill and uninsured were more likely to experience discharge delay, particularly due to difficulty in finding healthcare providers or facilities to accept care for these patients (25). Although heterogeneity of studies precluded quantitative combination of various measures of receipt of care for critically ill patients, our review suggests that uninsured patients receive fewer procedures and services than the insured, a phenomenon that is also described in cardiac care (49).

Our review suggests that lack of any insurance may also confer an independently increased risk of death for patients who are critically ill. Despite the clinical and statistical heterogeneity inherent in these studies of differing designs, durations, and populations, three-quarters of studies that adjusted for potential confounders found increased estimates of mortality among the critically ill without insurance. Sensitivity analyses also suggest a gradient of effect size: those with commercial or private insurance may have the lowest risk of death compared with patients who self-pay; the addition of Medicaid for those without other forms of coverage reduces this risk.

Our review suggests that some components of managed care may be a cost-effective alternative to traditional health insurance for patients who are critically ill. We found evidence for a reduction in "potentially ineffective" care for patients who are critically ill, with similar length of stay and mortality, analogous to the managed care literature related to patients who have stroke or myocardial infarction (50, 51). However, there is substantial heterogeneity among managed care plans. Within Medicare, only a small proportion of patients with managed care have been evaluated, and our ability to draw firm conclusions is limited. Managed care has been proposed as a mechanism to provide patients with appropriate medical treatment and services while providing an oversight structure to limit services deemed unnecessary (52–54). If managed care functions optimally for patients and providers, it insures timely receipt of needed services in a cost-efficient manner. However, it is difficult to prospectively determine appropriate care for patients who are acutely ill. Even the most timely prospective review of proposed care for critically ill patients may contribute to unanticipated consequences due to a potentially harmful delay (55).

Issues about decreased resource use and the impact on access, delivery, and patient outcomes are also important to consider when evaluating the impact of Medicare's change to prospective payment system. Under this system hospitals are reimbursed based on the patient's diagnosis related group (DRG), which may motivate hospitals to limit certain aspects of more expensive care. Alternatively, this system may create an incentive for hospitals to provide services that enable upcoding to a more lucrative DRG, such as tracheostomy for patients who have acute respiratory failure. In effect, this shifts a portion of the oversight responsibility from the insurance provider or payer to the hospital. We found that case-based reimbursement may attenuate costs, and the implementation of a prospective payment system has not been associated with dramatically changed population patterns of ICU use (27, 29, 40) or hospital mortality for the critically ill (35).

There are very limited data regarding the impact of a transition to a national health insurance system for all patients on the care of those who are critically ill. Only one study met our eligibility criteria, and it found that over a limited duration there was no change in access to ICU resources for patients. Implementation of a national insurance system might influence access and receipt of care for patients in unpredictable ways in different jurisdictions that have different baseline mechanisms of funding; this is an area in need of further research (56, 57).

Our review has several limitations. First, our dataset was composed of observational studies, which are generally more subject to bias when compared with randomized controlled trials (58). However, we found no eligible randomized trials in our literature search, and it is unlikely that randomized trials of insurance status will be forthcoming. In addition, studies varied in the adjustment for potential confounders. However, two authors undertook a structured assessment of bias and quality for each study, including an adjustment for important potential confounders. We reported both unadjusted and adjusted point estimates whenever available. Second, all potential confounders regarding admission patterns, care delivery, and outcomes were not included in every study. We attempted to minimize this bias by not considering case series, reviews, or other designs without a clear comparison of at least two insurance states. The influence of hospital case-mix on potential disparities was not described in many studies, and the magnitude of disparity may differ between institutions with high and low levels of patients who are uninsured. For example, such hospital-level variables and regional differences in end-of-life care can have important effects on outcomes, but due to the heterogeneity of the datasets used, these cannot be fully explored (59-61). We chose to limit comparisons of U.S. Medicare with other forms of insurance because of the inability to compare these patient populations with systematically different ages and comorbidities; hence, our conclusions involving Medicare are limited to comparing managed and nonmanaged care. Third, we were unable to investigate for publication bias given the few available studies. However, we undertook extensive searches of published and unpublished work. Finally, although we focused our review upon the care of the "critically ill," our findings represent heterogeneous study questions, patient populations, individual insurance, and payer states. Such heterogeneity limited our ability to combine point estimates of effect to specific outcomes from some studies. There is heterogeneity even among the uninsured. Some are uninsured by choice, some due to poverty, and conceivably, some due to affluence. However, the latter possibility is undoubtedly very uncommon and would not likely affect our results. We attempted to decrease heterogeneity in the comparison groups by obtaining raw data from authors when possible, and used a random effects model to minimize overestimation of effect sizes. However, due to the limitations of observational design and heterogeneity of included studies, our point estimates must be interpreted with caution, cannot infer causality of insurance or payer state and outcome, and represent a summary of the existing literature.

In summary, we found evidence that patients who are critically ill with lesser degrees of insurance coverage receive fewer critical care services compared with those who have more insurance. Developing more comprehensive programs and legislation to improve health coverage for patients who are acutely ill would therefore seem a logical avenue for investigation. However, any such programs will have an associated cost, which could be substantial as the costs of critical care approach 1% of the U.S. gross domestic product, and one-third of the population under the age of 65 is uninsured for a portion of any given year. However, such costs are already being borne by society at large. The provision of insurance coverage to the uninsured also raises concern about surges in unnecessary and costly healthcare consumption. Increased opportunity to receive care not associated with improved outcomes (for example, clinically unnecessary diagnostic procedures or prolonged use of ventilation without an expectation of improved long-term outcome) is not likely to improve the care of the critically ill. However, recent evidence shows that individuals who move from no insurance to more comprehensive coverage do not use more resources than the consistently and long-term insured (62). Additionally, patients who are uninsured tend to incur large costs, and the unpaid charges, which often fall to the healthcare institution or state, contribute sizably to governmental healthcare spending and the adjusted cost-to-charge ratios for all patients. Our findings indicate there may be a role for certain components of managed care or diagnosis related grouping reimbursement programs in providing cost-effective care, but such a system must ensure that timely access to care deemed appropriate is not sacrificed. As we struggle to improve mechanisms of providing equitable care to the population, our review indicates that there may be inequities in the provision of care to a vulnerable segment, that is, those who are very sick and in need of care but who cannot afford care. Even with increased access to health insurance, other factors such as low education level, limited social support, and homelessness will continue to conspire against equitable care. As a society, we should urgently explore options to reduce such disparities across the population and particularly for those most vulnerable and those most in need.

This statement was prepared by an *ad hoc* subcommittee of the Behavioral Science Assembly.

Members of the Subcommittee include:

ROBERT A. FOWLER, M.D.C.M., M.S. (Chair)
LORI-ANNE NOYAHR, B.SC.
J. DARYL THORNTON, M.D., M.P.H.
RUXANDRA PINTO, PH.D.
JEREMY M. KAHN, M.D., M.S.
NEILL K. J. ADHIKARI, M.D.C.M., M.SC.
PETER M. DODEK, M.D., M.H.SC.
NADIA A. KHAN, M.D., M.SC.
TOM KALB, M.D.
ANDREA HILL, B.SC., M.SC.
James M. O'Brien, M.D.
DAVID EVANS, PH.D., A.E-C
J. RANDALL CURTIS, M.D., M.P.H.

Conflict of Interest Statement: R.A.F. participated in institutional research supported by Novartis (\$50,001-\$100,000). He is a Career Scientist of the Ontario Ministry of Health and Long-term Care and incoming Clinician Scientist of the Heart and Stroke Foundation of Canada. L.N. reported she had no financial relationships with entities that have an interest in the subject of this manuscript. J.D.T. received research grants from the NIH (\$100,001 or more), the Robert Wood Johnson Foundation (\$100,000 or more), and the Saint Luke's Foundation (\$100,001 or more). R.P. reported she had no financial relationships with entities that have an interest in the subject of this manuscript. J.M.K. received research grants from NIH (\$100,001 or more) and the Society of Critical Care Medicine (\$10,001-\$50,000), and his spouse/life partner received a research grant from the NIH (\$100,001 or more). N.K.J.A. received a research grant from the Sunnybrook Alternate Funding Plan Innovation Fund (\$50,001-\$100,000) and travel support from the World Health Organization (\$5,001-10,000). P.M.D. reported he had no financial relationships with entities that have an interest in the subject of this manuscript. N.A.K. received royalties from UpToDate, Inc. (less than \$1,000). T.K. reported that his spouse/partner holds stock in Alexion Pharmaceuticals (\$100,001 or more). A.H. reported she had no financial relationships with entities that have an interest in the subject of this manuscript. J.M.O. served on the advisory board of Keimar (unpaid), received lecture fees from Brahms (\$1,001-5,000), participated in institutional research supported by Pneuma Pharmaceuticals (less than \$1,000), received research grants from Davis/ Bremer Medical Research (\$10,001-50,000) and the NHLBI (\$100,001 or more), and loan repayment from the NIH (\$100,001 or more). D.E. reported he had no financial relationships with entities that have an interest in the subject of this manuscript. J.R.C. received a research grant from NIH (\$100,001 or more).

Acknowledgment: Ann McKibbon, Brian Haynes, Walter Linde-Zwirble, Barbara Phelan, Jennifer Prah Ruger, Andrew Selassie, Gordon Rubenfeld, and the Executive Committee of The American Thoracic Society.

References

- Short PF, Graefe DR, Schoen C. Churn, churn; churn: how instability of health insurance shapes America's uninsured problem. *Issue Brief* (Commonw Fund) 2003;668:1–16.
- Asplin BR, Rhodes KV, Levy H, Lurie N, Crain AL, Carlin BP, Kellermann AL. Insurance status and access to urgent ambulatory care follow-up appointments. *JAMA* 2005;294:1248–1254.
- 3. Bloom B, Simpson G, Cohen RA, Parsons PE. Access to health care. Part 2: working-age adults. *Vital Health Stat [10]* 1997;197:1–47.
- DeVoe JE, Fryer GE, Phillips R, Green L. Receipt of preventive care among adults: insurance status and usual source of care. Am J Public Health 2003;93:786–791.
- Weissman JS, Stern R, Fielding SL, Epstein AM. Delayed access to health care: risk factors, reasons, and consequences. *Ann Intern Med* 1991;114:325–331.
- Hadley J. Insurance coverage, medical care use, and short-term health changes following an unintentional injury or the onset of a chronic condition. *JAMA* 2007;297:1073–1084.
- Shesser R, Holtermann K, Smith J, Braun J. Results of provider selfadjudication using the prudent layperson standard compared with the managed care organization's emergency department claim review process. Ann Emerg Med 2000;36:212–218.
- 8. Young GP, Ellis J, Becher J, Yeh C, Kovar J, Levitt MA. Managed care gatekeeping, emergency medicine coding, and insurance reimbursement outcomes for 980 emergency department visits from four states nationwide. *Ann Emerg Med* 2002;39:24–30.
- Lohr KN, Brook RH, Kamberg CJ, Goldberg GA, Leibowitz A, Keesey J, Reboussin D, Newhouse JP. Use of medical care in the Rand health insurance experiment. Diagnosis- and service-specific analyses in a randomized controlled trial. *Med Care* 1986;24: S1-S87.
- Stroup DF, Berlin JA, Morton SC, Olkin I, Williamson GD, Rennie D, Moher D, Becker BJ, Sipe TA, Thacker SB. Meta-analysis of observational studies in epidemiology: a proposal for reporting. meta-analysis of observational studies in epidemiology (MOOSE) group. *JAMA* 2000;283:2008–2012.
- Phelan BA. Tracheostomy timing and length of stay of patients requiring prolonged mechanical ventilation [Ph.D. dissertation]. New York: Columbia University School of Nursing; 2000. Available from: http:// hdl.handle.net/10022/AC:P:4076. Health Sciences, Nursing, Medicine and Surgery, Columbia University; 2000.
- Danis M, Linde-Zwirble WT, Astor A, Lidicker JR, Angus DC. How does lack of insurance affect use of intensive care? A populationbased study. Crit Care Med 2006;34:2043–2048.
- Dewar DM, Lambrinos J. Does managed care more efficiently allocate resources to older patients in critical care settings? Cost &Quality 2000;6:18–26.

- Cochran WG. The combination of estimates from different experiments. Biometrics 1954;10:101–129.
- Higgins JP, Thompson SG. Quantifying heterogeneity in a meta-analysis. Stat Med 2002;21:1539–1558.
- Huedo-Medina TB, Sanchez-Meca J, Marin-Martinez F, Botella J. Assessing heterogeneity in meta-analysis: Q statistic or I2 index? Psychol Methods 2006:11:193–206.
- DerSimonian R, Laird N. Meta-analysis in clinical trials. Control Clin Trials 1986;7:177–188.
- Curtis JR, Bennett CL, Horner RD, Rubenfeld GD, DeHovitz JA, Weinstein RA. Variations in intensive care unit utilization for patients with human immunodeficiency virus-related *Pneumocystis* carinii pneumonia: importance of hospital characteristics and geographic location. Crit Care Med 1998;26:668–675.
- Haas JS, Goldman L. Acutely injured patients with trauma in massachusetts: differences in care and mortality, by insurance status. Am J Public Health 1994;84:1605–1608.
- Horner RD, Bennett CL, Rodriguez D, Weinstein RA, Kessler HA, Dickinson GM, Johnson JL, Cohn SE, George WL, Gilman SC. Relationship between procedures and health insurance for critically ill patients with *Pneumocystis carinii* pneumonia. *Am J Respir Crit* Care Med 1995;152:1435–1442.
- Phelps MA, Rodriguez RM, Passanante M, Dresden G, Kriza MK. EMS activation in a cohort of critically ill patients. J Emerg Med 2002;22: 127–131
- Ruger JP, Richter CJ, Lewis LM. Association between insurance status and admission rate for patients evaluated in the emergency department. Acad Emerg Med 2003;10:1285–1288.
- Angus DC, Linde-Zwirble WT, Sirio CA, Rotondi AJ, Chelluri L, Newbold RC, Lave JR, Pinsky MR. The effect of managed care on ICU length of stay: implications for Medicare. *JAMA* 1996;276: 1075–1082
- Barnes EF, Frank EM, Montgomery A, Nichols M. Factors predicting rehabilitative service provision in adults with traumatic brain injury. J Med Speech-Lang Pathol 2005;13:69–84.
- Brasel KJ, Rasmussen J, Cauley C, Weigelt JA. Reasons for delayed discharge of trauma patients. J Surg Res 2002;107:223–226.
- Cher DJ, Lenert LA. Method of medicare reimbursement and the rate of potentially ineffective care of critically ill patients. *JAMA* 1997;278: 1001–1007.
- Chesney JD. Utilization trends before and after PPS. *Inquiry* 1990;27: 376–381.
- Clark MJ, Purdie J, FitzGerald G. Determinants of pre-hospital care non-usage for patients with emergency care needs. *Pre hospital Immediate Care* 2000;4:90–96.
- DesHarnais S, Kobrinski E, Chesney J, Long M, Ament R, Fleming S.
 The early effects of the prospective payment system on inpatient utilization and the quality of care. *Inquiry* 1987;24:7–16.
- Diringer MN, Edwards DF, Aiyagari V, Hollingsworth H. Factors associated with withdrawal of mechanical ventilation in a neurology/ neurosurgery intensive care unit. Crit Care Med 2001;29:1792– 1797.
- Durairaj L, Will JG, Torner JC, Doebbeling BN. Prognostic factors for mortality following interhospital transfers to the medical intensive care unit of a tertiary referral center. Crit Care Med 2003;31:1981–1986.
- Friedman B, Steiner C. Does managed care affect the supply and use of ICU services? *Inquiry* 1999;36:68–77.
- Kollef MH. Private attending physician status and the withdrawal of lifesustaining interventions in a medical intensive care unit population. *Crit Care Med* 1996;24:968–975.
- Lin Y, Hsiao CK, Ma H, Hsu H, Wang S, Tseng Y. The impact of national health insurance on the volume and severity of emergency department use. Am J Emerg Med 1998;16:92–94.
- Mayer-Oakes SA, Oye RK, Leake B, Brook RH. The early effect of Medicare's prospective payment system on the use of medical intensive care services in three community hospitals. *JAMA* 1988;260: 3146–3149.
- Rapoport J, Gehlbach S, Lemeshow S, Teres D. Resource utilization among intensive care patients. Managed care vs traditional insurance. *Arch Intern Med* 1992;152:2207–2212.
- Rapoport J, Teres D, Steingrub J, Higgins T, McGee W, Lemeshow S. Patient characteristics and icu organizational factors that influence frequency of pulmonary artery catheterization. *JAMA* 2000;283:2559– 2567.

- Rodriguez RM, Passanante M, Phelps MA, Dresden G, Kriza K, Carrasco M, Franklin J. Delayed emergency department presentation in critically ill patients. Crit Care Med 2001;29:2318–2321.
- Schnitzler MA, Lambert DL, Mundy LM, Woodward RS. Variations in healthcare measures by insurance status for patients receiving ventilator support. Clin Perform Qual Health Care 1998;6:17–22.
- Sloan FA, Morrisey MA, Valvona J. Medicare prospective payment and the use of medical technologies in hospitals. Med Care 1988;26:837–853.
- Sulmasy DP, Sood JR. Factors associated with the time nurses spend at the bedsides of seriously ill patients with poor prognoses. *Med Care* 2003;41:458–466.
- Selassie AW, McCarthy ML, Pickelsimer EE. The influence of insurance, race, and gender on emergency department disposition. *Acad Emerg Med* 2003;10:1260–1270.
- O'Brien JM, Lu B, Ali NA, Aberegg SK, Marsh CB, Lemeshow S. Patients with Medicare and Medicaid are at increased risk of sepsis and sepsis-related death [abstract]. Am J Respir Crit Care Med 2008:A639.
- Brown DL, Schneider DL, Colbert R, Guss D. Influence of insurance coverage on delays in seeking emergency care in patients with acute chest pain. Am J Cardiol 1998;82:395–398.
- Ayanian JZ, Kohler BA, Abe T, Epstein AM. The relation between health insurance coverage and clinical outcomes among women with breast cancer. N Engl J Med 1993;329:326–331.
- Osteen RT, Winchester DP, Hussey DH, Clive RE, Friedman MA, Cady B, Chmiel JS, Kraybill WG, Urist MM, Doggett RL. Insurance coverage of patients with breast cancer in the 1991 commission on cancer patient care evaluation study. *Ann Surg Oncol* 1994;1:462–467.
- Roetzheim RG, Pal N, Gonzalez EC, Ferrante JM, Van Durme DJ, Krischer JP. Effects of health insurance and race on colorectal cancer treatments and outcomes. Am J Public Health 2000;90:1746–1754.
- Koval KJ, Tingey CW, Spratt KF. Are patients being transferred to level-I trauma centers for reasons other than medical necessity? *J Bone Joint Surg Am* 2006;88:2124–2132.
- Canto JG, Rogers WJ, French WJ, Gore JM, Chandra NC, Barron HV. Payer status and the utilization of hospital resources in acute myocardial infarction: a report from the national registry of myocardial infarction 2. Arch Intern Med 2000;160:817–823.
- Retchin SM, Brown RS, Yeh SC, Chu D, Moreno L. Outcomes of stroke patients in medicare fee for service and managed care. *JAMA* 1997; 278:119–124.
- Sloan FA, Rankin PJ, Whellan DJ, Conover CJ. Medicaid, managed care, and the care of patients hospitalized for acute myocardial infarction. Am Heart J 2000;139:567–576.
- 52. Emanuel EJ, Dubler NM. Preserving the physician-patient relationship in the era of managed care. *JAMA* 1994;273:232–329.
- Luft HS. Health maintenance organizations: dimensions of performance. New York, NY: John Wiley & Sons Inc., 1981.
- 54. Manning WG, Leibowitz A, Goldberg GA, Rogers WH, Newhouse JP. A controlled trial of the effect of a prepaid group practice on use of services. N Engl J Med 1984;310:1505–1510.
- Curtis JR, Rubenfeld GD. Aggressive medical care at the end of life. Does capitated reimbursement encourage the right care for the wrong reason? *JAMA* 1997;278:1025–1026.
- Steinbrook R. Health care reform in Massachusetts—a work in progress. N Engl J Med 2006;354:2095–2098.
- 57. Iglehart JK. Insuring all children—the new political imperative. *N Engl J Med* 2007;357:70–76.
- MacLehose RR, Reeves BC, Harvey IM, Sheldon TA, Russell IT, Black AM. A systematic review of comparisons of effect sizes derived from randomised and non-randomised studies. *Health Technol Assess* 2000; 4:1–154.
- Barnato AE, Alexander SL, Linde-Zwirble WT, Angus DC. Racial variation in the incidence, care, and outcomes of severe sepsis. Am J Respir Crit Care Med 2008;177:279–284.
- Barnato AE, Herndon MB, Anthony DL, Gallagher PM, Skinner JS, Bynum JPW, Fisher ES. Are regional variations in end-of-life care intensity explained by patient preferences? A study of the U.S. Medicare population. *Med Care* 2007;45:386–393.
- The Dartmouth Atlas of Health Care 2006. The care of patients with severe chronic illnesses. [Accessed 2009 Jun 14]. Available from: www.dartmouthatlas.org/atlases/2006_Chronic_Care_Atlas.pdf.
- Ward L, Franks P. Changes in health care expenditure associated with gaining or losing health insurance. Ann Intern Med 2007;146:768– 774.